WEDNESDAY, SEPTEMBER 11, 2019







FR0077

TECHNICAL ANALYSIS

INDICATORS	10-Sep-19	-1 Day	Change
Last Price	105.83	105.74	0.09
DI+	41.95	39.89	2.06
DI-	30.56	31.78	(1.22)
ADX (15D)	13.34	13.17	0.17
A/D	9,838.56	9,057.00	781.56
CMF(20D)	0.530	0.487	0.04
CCI	73.74	46.63	27.10
Volume (IDR bn)	409.81	980.11	(570.31)
Frequency	8	27	(19)

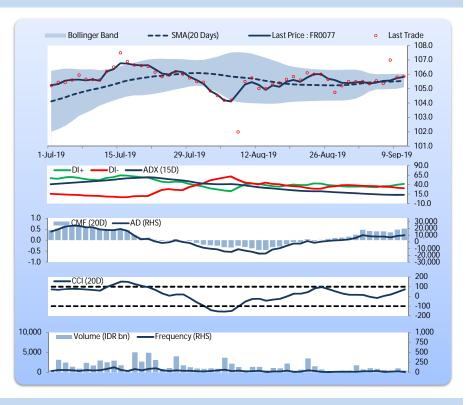
COMMENT

Price increased; moderate trade volume; upward trend continues to strengthen; buying pressure increased; CCI increased.

RUN

FEATURES 27-Sep-18 Issue Date Mature Date 15-May-24 4.7 Coupon Rate 8.13 Last Yield 6.65 **Modified Duration** 3.79 15-May-19 Previous Coupon Date Next Coupon Date 15-Nov-19

Sources: Bloomberg (Price); IDX



FR0078

INDICATORS	10-Sep-19	-1 Day	Change
Last Price	106.95	106.90	0.05
DI+	40.26	39.38	0.88
DI-	31.96	32.53	(0.57)
ADX (15D)	11.04	11.01	0.03
A/D	10,898.42	8,974.46	1,923.96
CMF(20D)	0.357	0.285	0.07
CCI	71.62	54.69	16.93
Volume (IDR bn)	730.30	1,781.38	(1,051.08)
Frequency	26	41	(15)

COMMENT

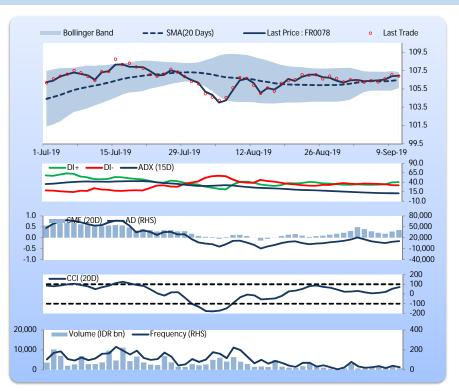
Price increased slightly; heavy trade volume; upward trend continues to strengthen; buying pressure increased; CCI increased.

BUY

FEATURES	,

Issue Date	27-Sep-18
Mature Date	15-May-29
Tenor	9.7
Coupon Rate	8.25
Last Yield	7.24
Modified Duration	6.55
Previous Coupon Date	15-May-19
Next Coupon Date	15-Nov-19

Sources: Bloomberg (Price); IDX



WEDNESDAY, SEPTEMBER 11, 2019

Danareksa

FR0068

INDICATORS	10-Sep-19	-1 Day	Change
Last Price	106.11	105.98	0.13
DI+	42.49	41.45	1.04
DI-	34.64	35.53	(0.89)
ADX (15D)	10.71	10.75	(0.04)
A/D	4,551.44	2,369.42	2,182.02
CMF(20D)	0.282	0.150	0.13
CCI	62.70	33.77	28.93
Volume (IDR bn)	1,245.89	935.74	310.15
Frequency	58	28	30

COMMENT

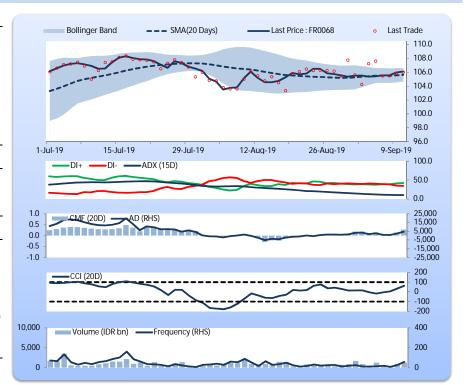
Price increased; heavy trade volume; upward trend continues to weaken; buying pressure increased; CCI increased.

BUY

FEATURES

Issue Date	1-Aug-13
Mature Date	15-Mar-34
Tenor	14.5
Coupon Rate	8.38
Last Yield	7.67
Modified Duration	8.20
Previous Coupon Date	15-Mar-19
Next Coupon Date	15-Sep-19

Sources: Bloomberg (Price); IDX



FR0079

INDICATORS	10-Sep-19	-1 Day	Change
Last Price	105.67	105.53	0.14
DI+	39.58	37.94	1.64
DI-	35.94	37.02	(1.08)
ADX (15D)	12.56	13.11	(0.55)
A/D	4,882.34	672.71	4,209.63
CMF(20D)	0.302	0.055	0.25
CCI	30.58	10.29	20.29
Volume (IDR bn)	4,391.43	865.98	3,525.45
Frequency	98	51	47

COMMENT

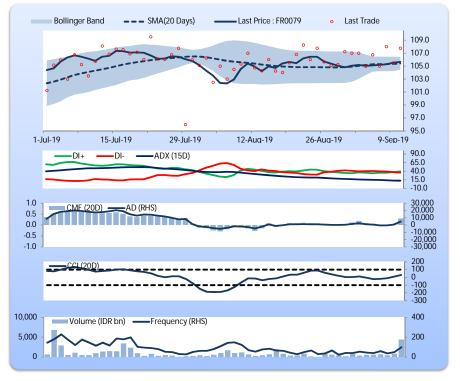
FEATURES

Price increased; heavy trade volume; upward trend continues to weaken; buying pressure increased; CCI increased.

BUY

Issue Date	7-Jan-19
Mature Date	15-Apr-39
Tenor (year)	19.6
Coupon Rate	8.38
Last Yield	7.80
Modified Duration	9.52
Previous Coupon Date	15-Apr-19
Next Coupon Date	15-Oct-19

Sources: Bloomberg (Price); IDX



Analysts: Laras Nerpatari Suilyas (3403) & Amir A. Dalimunthe (3405)

DISCLAIMER: The information contained in this report has been taken from sources which we deem reliable. However, none of P.T. Danareksa Sekuritas and/or its affiliated companies and/or gents makes any representation or warranty (express or implied) or accepts any responsibility or liability express or implied or accepts any responsibility or liability (express or implied) or 1. Danareksa Sekuritas, its affiliated companies and their respective employees and agents whatsoever and how showsoever arising (including, without limitation for aprilams proceedings, action, suits, losses, expenses, damages or costs) which may be trought against or suffered by any person as a results of action light reliance upon the whole or any part of the contents of this report and reliance or mission therefore on mission therefore on mission therefore on mission therefore declarated in the process of the superior of the contents of this report and any liability for a person as a results of action light (express or instance). The process of the properties of the